

### Parabolic antenna JRMA - 650 -10/11

Antenna JRMA -650 - 10/11 is designed for microwave links at the frequency bands 10 and 11 GHz. Precise performance is complying with standard ETSI EN 302-217-4-2 class 2. Whole antenna system with bracket JDMW-900 has extreme wind stability.

#### **Electrical parameters:**

Frequency range 10.1 – 11.7 GHz

**Gain – Low band**  $34.1 \pm 0.5 \text{ dBi}$ 

**Gain – High band**  $35.5 \pm 0.5 \text{ dBi}$ 

Beamwidth<sub>-3 dB</sub> 3.4° (low band)

2.9° (high band)

**Return loss (VSWR)**  $\geq$  18 dB ( $\leq$  1,3)

**Polarization** Vertical / Horizontal

**ETSI standard** EN 302-217-4-2 v1.5.1

Class 2

### **Mechanical parameters:**

**Parabola** ø 650 mm, Aluminium alloy

**Cover** UV steady plastic ABS

Input / output Circle waveguide 19 mm

**Installation for mast** Ø 40 - 120 mm

Operating wind load 180 km/h

Survival wind load 240 km/h

Weight of antenna 9.7 kg (21.38 lbs.)

**of bracket** 3.5 kg (7.7 lbs.)

**Shipping dimensions** 790 mm x 790 mm x 515 mm

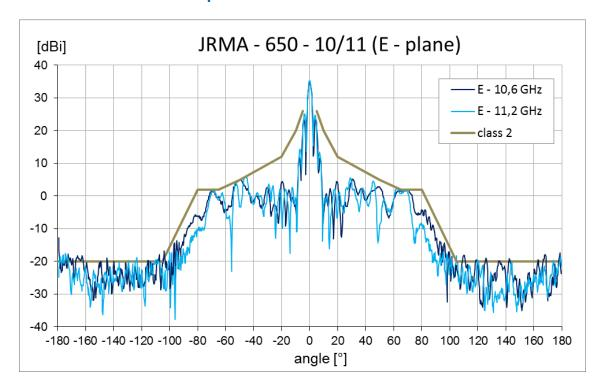
The antenna is supplied together with a bracket that allows easy mounting on a mast. Bracket can be installed separately on the mast. Subsequently, you can simply hang up the antenna with microwave unit into it. We recommend mounting on the mast with minimal  $\emptyset$  50 mm in the areas with the occurrence of the adverse weather conditions. Bracket allows fine setting elevation (of gradient) and azimuth  $\pm$  20°. It is possible to mount to right and left side.

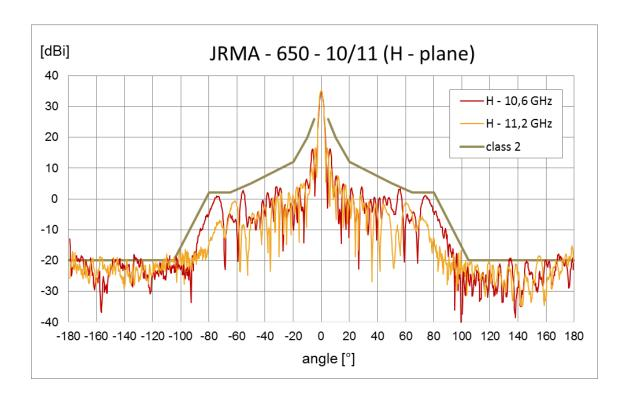
Contact: info@jirous.com



# Parabolic antenna JRMA - 650 -10/11

# Measurements of radiation pattern:





Contact: info@jirous.com



# Parabolic antenna JRMA - 650 -10/11

# **Outline:**

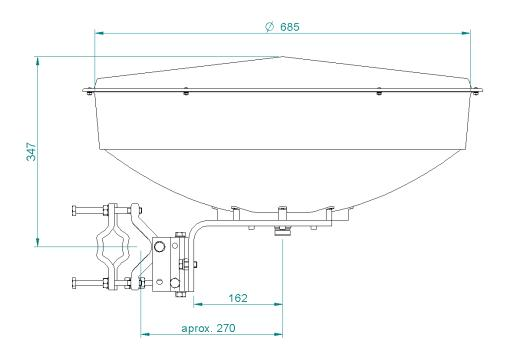


Fig. 1 Antenna dimensions

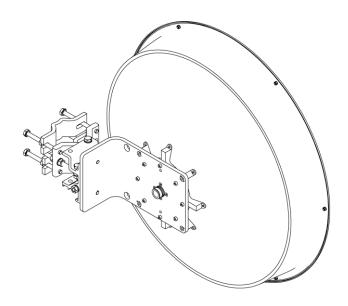


Fig. 2 Antenna with massive holder (back side)

Contact: info@jirous.com